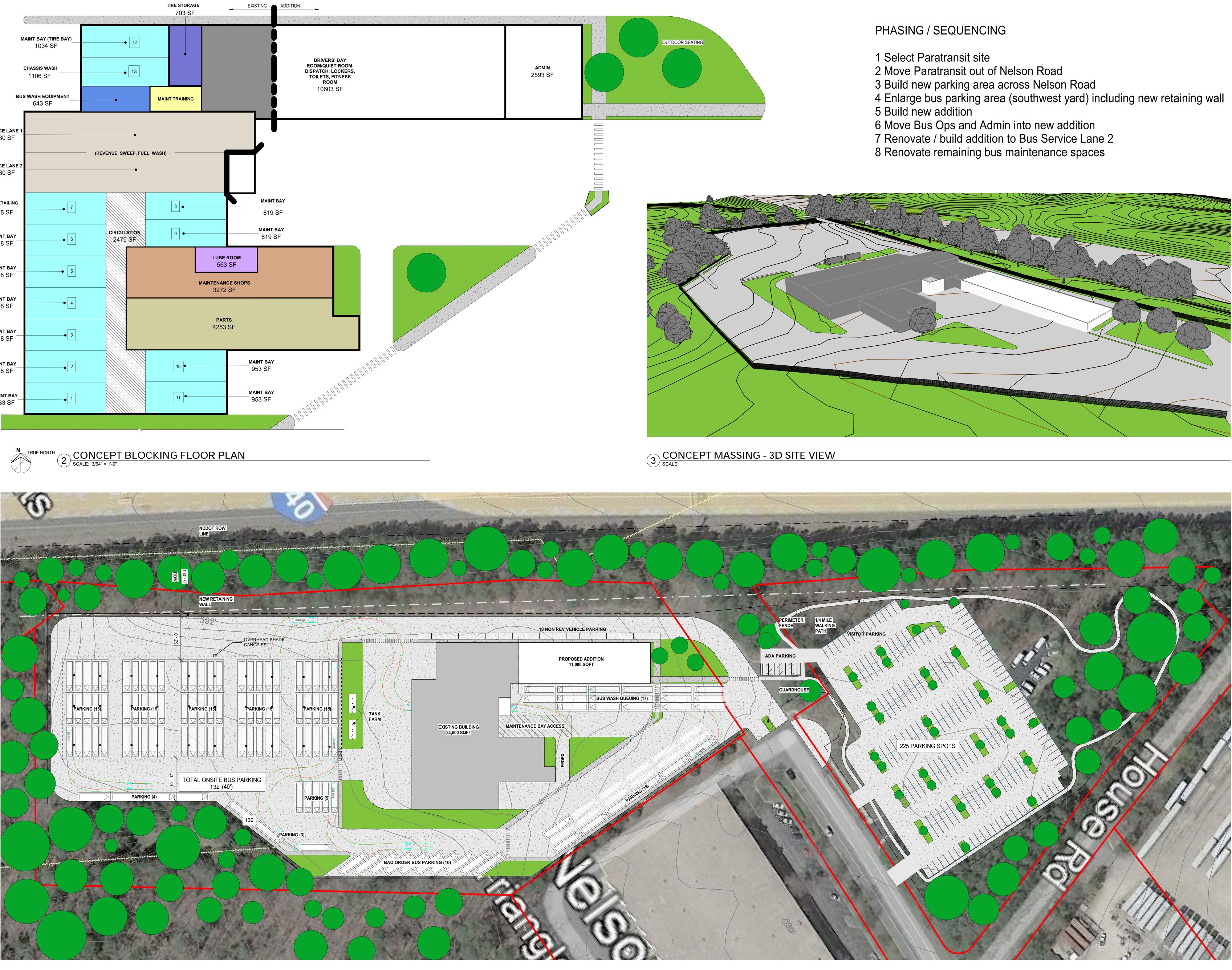
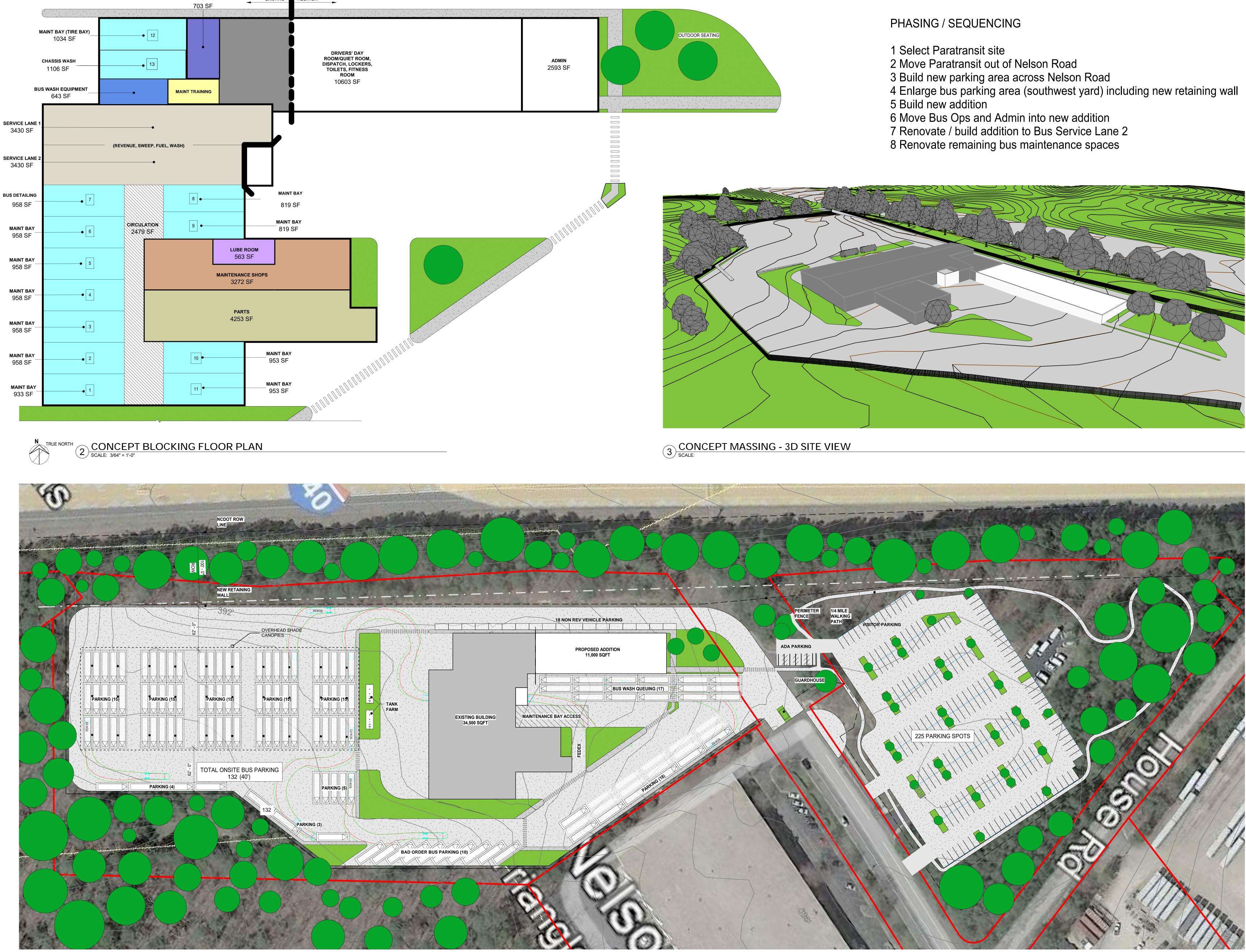

GoTriangle RFQ 24-048

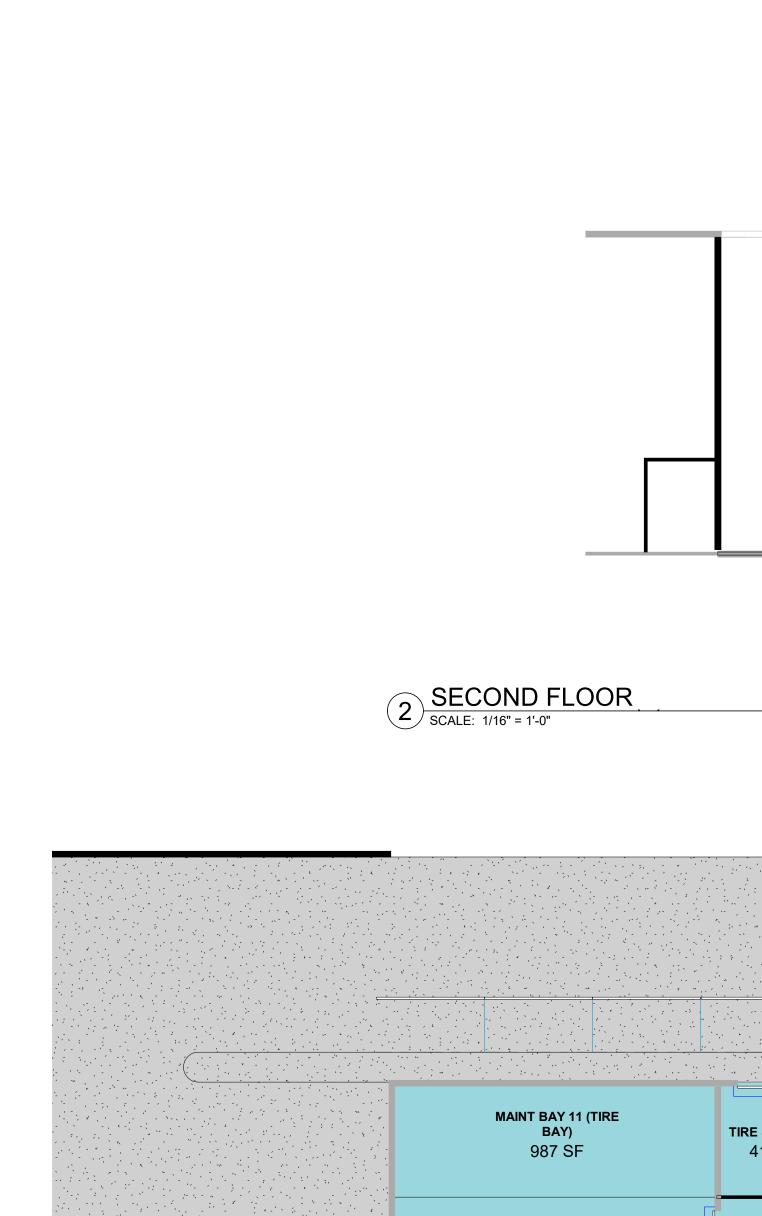
Exhibit F 2022 Regional Fleet & Facilities Study BOMF Conceptual Design (4 pages - including this page)

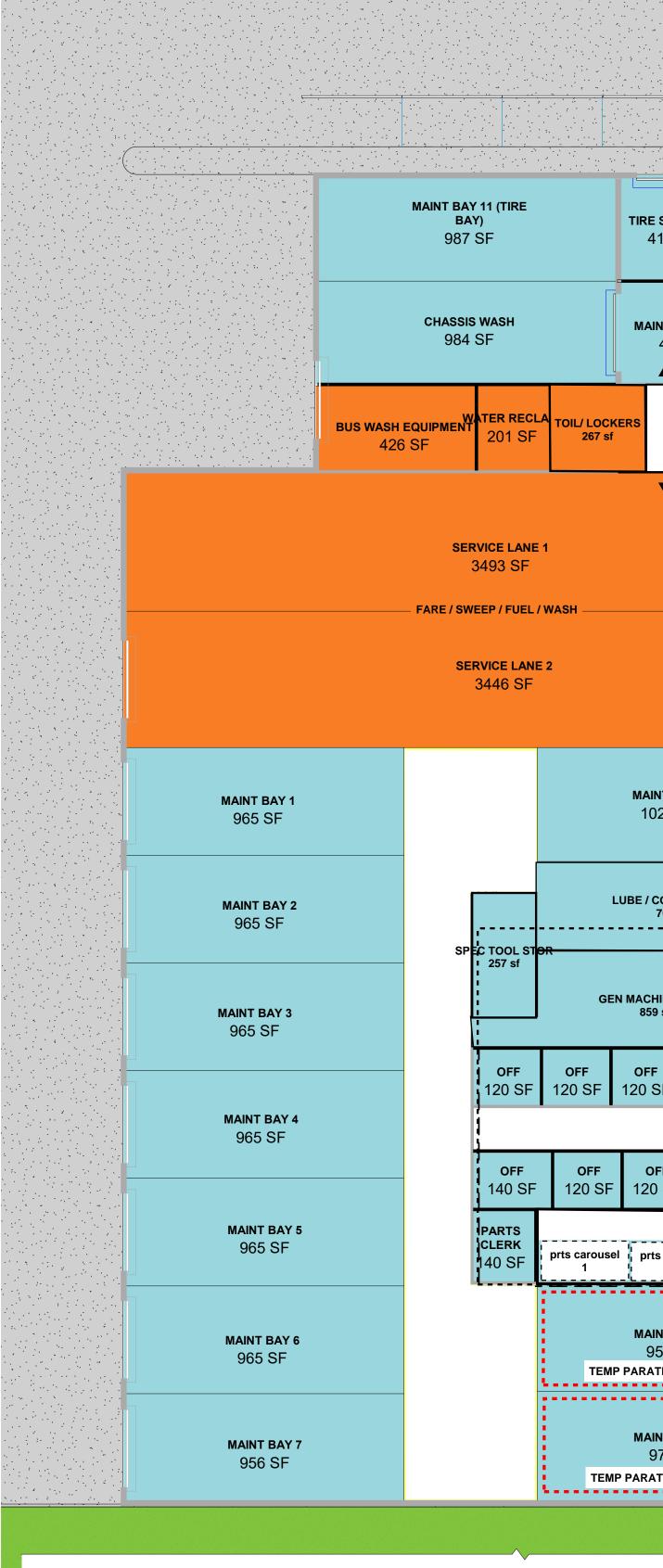












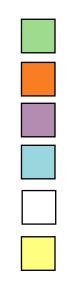
1 BUILDING PLAN SCALE: 1/16" = 1'-0"

	EXISTIN	G ADDITION							
E STORAGE 415 SF 9 0FFICE 120 sf 20 sf	11 OFFICE 120 sf 120 sf 120 sf 120 sf	14 VEST OFFICE 120 sf 120 sf 120 sf	SAFETY AND TRAINING (7 STATIONS)	CONF 384 SF (36 P) bus sim 1 bus sim 2	SHW SHW SHW SHW SHW SHW SHW SHW SHW SHW		AINING 500 SF (50 P)		ble wal yroom 95 SF
411 SF OFFICE 120 sf VAULT/ COUNTING 376 SF	EQUIP / STOR / VACUUM 281 SE	7 OFFICE 120 sf /EST	54OFFICE120 sf		LOCKER 518 SF		MAILBOXES DISPATCH 406 sf	CHECK IN VEST	su 138
	ADDITION								
INT BAY 8 022 SF COMPRESSOR 767 sf		TAILING AREA WI OVERHANG 790/SF							
F OFF PAIN SF 120 SF 150	NT JAN		BREAK ROOM	OUTDOOR SEATING 430 SF					
OFF 0 SF PARTS ST 2,020	gang handwash stations WELDING 172 sf	BATT STOR 201 sf	sundry lockers		OVEI CANI	RHEAD OPY			
nts carousel 2 NINT BAY 9 959 SF ATRANSIT MAINT BAY	OVERSÍZE PARTS MEZZANINE ABOV	storage shelving (typ)		RECIEVING D SF					
NINT BAY 10 976 SF Atransit maint bay									

	GREEN ROOF	OPEN TO BELOW
		WORK AREA / FUTURE E

	EXERCISE 533 sf				PATIO 287 SF					
- 15 - 2 - 5 - 5 - 5 - 5 - 5 - 5 - 5 - 5 - 5 - 5		RR	RR	DRUG 65 SF		BREAKR	оом F	elev 75 SF		GM
	CONF) <u>(</u> (C)	ONF	PAYR	· · · · · · · · · · · · · · · · · · ·	HR	WAITIN	IG		





BUS OPERATIONS BUS SERVICE ADMINISTRATION BUS MAINTEANANCE CIRCULATION VERTICAL CIRCULATION

	LUNCH	i/break SF					TDOOR SEATING
		RR RR	2103			ST Contraction of the second sec	
F 120 S	e OFFICE	office 120 SF	ELECOM		RECEPT		
				Y IT/CAMERA 120 SF	COAT 48 SF		





